

Multihead Weigher CHW Series



See reverse for 14 Head illustration

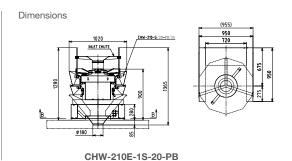
CHW 10 & 14 Heads

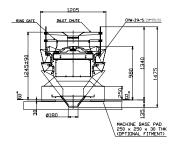
CHW-210E-1S-20-PB CHW-214E-1S-20-PB

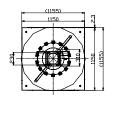
Exceptional value weigher to increase productivity.

Offering exceptional market value, fast payback times and years of reliable performance from the world market leader, the CHW series is an ideal investment into weighing automation. Delivering very competitive speeds and reducing product giveaway, the CHW offers a fast and reliable weighing solution which is easy to set up, has an easy to use operator interface and offers rapid product changeovers.

- ▲ Easy to use, fast and reliable weighing solution
- ▲ For dry, free-flowing products and low target weights
- ▲ Achieves speeds of up to 100wpm







CHW-214E-1S-20-PB

Performance		CHW-210E-1S-20-PB		CHW-214E-1S-20-PB	
Max. weighing speed*		70 WPM		100 WPM	
Max. vol. for weighing (per single dump)		3 litres		3 litres	
Max piece length		95mm		95mm	
Weighing capacity setting (per head)		500g	1000g	500g	1000g
Minimum graduation		0.1g	0.2g	0.1g	0.2g
Specification					
Touch screen display (RCU)		7" Colour LCD Display			
Number of presets		99			
Weigh cell		Double-beam loadcell			
Materials		Product surfaces are made of stainless steel or other sanitary materials			
IP test rating		IP-54 Rating			
Power	Wattage	0.8kW		1.1kW	
	Voltage	200-240V 50/60Hz 1-phase			
Net weight**		Approx. 350kg		Approx. 500kg	

Design and specifications are subject to change without notice (please confirm dimensions at point of order).

* Depends on product shape, product density, target weight, feeding conditions, etc.

** The machine weight varies depending on the options selected.

Technical information is based upon information available at the time of Print - 10/2018. Confirmation is provided via Sales enquiry. Photographs and application shots may not be exact representations.



CHW 10 & 14 Heads

Ishida has over 120 years history of weighing innovation, with more multihead weighers installed and adding value than any other supplier. The entry level CHW series offers the weighing speed and accuracy needed to achieve higher yields and productivity making it an ideal solution for growing companies.

Features & Benefits

Increased yield and productivity

- ▲ Excellent accuracy dramatically reduces product giveaway compared with filling and dosing machines
- ▲ Configured to suit a wide range of free-flowing product applications
- Economical investment with a short payback period

Consistent and accurate weighing results

- ▲ Dispersion table weight sensor automatically adjusts infeed
- ▲ Individually adjusted radial feeders ensures precision
- ▲ Stepper motor operated hoppers for high accuracy
- ▲ Double-beam strain gauge loadcell on each weigh hopper and digital weigh signal help reduce giveaway

Flexiblility in use

▲ Option to use weigher as counter with 'count priority software' (based on combined weight of single pieces)

Easy set-up and operation

- ▲ Intuitive, easy-to-use 7" RCU (Remote Control Unit) enables quick set up and use
- ▲ Upto 99 different product presets for rapid product changeovers
- ▲ Multiple language software settings

Minimised machine downtime

- ▲ Tool-free, interchangeable contact parts reduces cleaning time
- ▲ Simple operation RCU screens are easy to learn and prevent operator errors

Space saving

The small footprint makes this an ideal solution for smaller or restricted factory spaces.





ISHIDA EUROPE LIMITED

Kettles Wood Drive Woodgate Business Park Birmingham B32 3DB

United Kingdom

Tel: +44 (0)121 607 7700 Fax: +44 (0)121 607 7888 info@ishidaeurope.com

ISHIDA CZECH REPUBLIC

Tel: +420 317 844 059 Fax: +420 317 844 052 info@ishidaeurope.cz

ISHIDA ROMANIA

Tel: +44 (0)121 607 7700 Fax: +44 (0)121 607 7888 info@ishidaeurope.ro

ISHIDA FRANCE

Tel: +33 (0)1 48 63 83 83 Fax: +33 (0)1 48 63 24 29 info@ishidaeurope.fr

ISHIDA RUSSIA AND CIS

Tel: +7 499 272 05 36 Fax: +7 499 272 05 37 info@ishidaeurope.ru

ISHIDA GERMANY

Tel: +49 (0)791 945 160 Fax: +49 (0)791 945 1699 info@ishida.de

ISHIDA SOUTH AFRICA

Tel: +27 (0)11 976 2010 Fax: +27 (0)11 976 2012 info@ishidaeurope.com

ISHIDA MIDDLE EAST

Tel: +971 (0)4 299 1933 Fax: +971 (0)4 299 1955 ishida@ishida.ae

ISHIDA SWITZERLAND

Tel: +41 (0)41 799 7999 Fax: +41 (0)41 790 3927 info@ishida.ch

ISHIDA NETHERLANDS

Tel: +31 (0)499 39 3675 Fax: +31 (0)499 39 1887 info@ishida.nl